

Print ISSN 2067-3205; Electronic 2067-3264

Not Sci Biol 1 (1) 2009, 81-87



The Effect of Humic Acid on Nutrient Composition in Broad Bean (*Vicia faba* L.) Roots

Şener AKINCI¹⁾, Tamer BÜYÜKKESKİN²⁾, Ahmet EROĞLU³⁾, Birsen Eygi ERDOĞAN⁴⁾

¹⁾ Marmara University, Faculty of Arts and Sciences, Department of Biology <u>akinci@marmara.edu.tr</u>)

²⁾ Marmara University, Institute of Pure and Applied Sciences

³⁾ Izmir Institute of Technology, Department of Chemistry

⁴⁾ Marmara University, Faculty of Arts and Sciences, Department of Mathematics

Abstract

Humic acids promote the conversion of mineral nutrients into forms available to plants. It also stimulates seed germination and viability, and its main effect usually being more prominent in the roots. The objective of this study was to determine of the influence of humic acid on broad bean (*Vicia faba* L.) cultivar 'Eresen 87' on root growth and development as well as nutrient uptake, during investigation in a pot experiment. Treatment with leonardite, as humic acid source positively affected both germination and harvesting, enhancing root length and biomass. Humic acid (HA) caused significant increase of fresh (RFW) and dry (RDW) weights by 30.1% and 56.6% of broad bean roots, respectively. Flame photometer and atomic absorption spectrophotometry analyses revealed that K content was major nutrient among the tested elements. Humic acid increased the contents of Na and K significantly. The content of Ca and Fe was not significantly increased whereas Cu, Mn and Zn content decreased under HA treatment.

Keywords: Humic acid, nutrients, Vicia faba L. broad bean, roots.

Introduction

Broad bean is nutritionally important vegetable all over the world, containing 20-36% protein for human and animal consumption. While in Turkey 47.000 ton dry broad bean has been produced, total production is up to 4 438 510 ton in the world (Anon., 2005).

Humic acids are characterized as a heterogeneous natural resource, ranging in colour from yellow to black, having high molecular weight, and resistance to decay. Humic acid, as a commercial product contains 44-58% C, 42-46% O, 6-8% H and 0.5-4% N, as well as many other elements (Larcher, 2003; Lee and Bartlette, 1976). It improves soil fertility and increases the availability of nutrient elements by holding them on mineral surfaces. The humic substances are mostly used to remove or decrease the negative effects of chemical fertilizers from the soil and have a major effect on plant growth, as shown by many scientists (Linchan, 1978; Ghabbour and Davies, 2001; Pal and Sengupta, 1985).

Humic acid has an essential role in agricultural processes. It increases cation exchange capacity and enhances soil fertility, converting the mineral elements into forms available to plants (Stevenson, 1994). Humic substances lead to a greater uptake of nutrients into the plant root and through the cell membrane (Yılmaz, 2007; Tipping, 2002; Kulikova *et al.*, 2005). Humic acids show a spongelike tampon character in the wide pH scale, its activity may be changed by various pH levels but neutralizes soil pH, so many trace elements become available to the plant (Yılmaz, 2007). Humic substances can break the bonds between phosphate and the iron ions in between acid soils and in calcium and iron ions in alkaline soils (Stevenson, 1994).

The available studies have revealed correlations between the root growth and development and the uptake of some nutrients. For instance, humic acid caused increases in length and dry weight of maize plant roots, and enhanced the uptake of nitrogen, phosphorus, K⁺, Ca²⁺, Cu²⁺, Mn²⁺, Zn²⁺ and Fe³⁺ (Eyheraguibel *et al.*, 2008). Humic substances increased root length in Helianthus annuus L. (Kolsarıcı et al., 2005), in maize roots, and uptake of micronutrients such as Zn²⁺, Fe³⁺, Mn²⁺ and Cu²⁺ (Sharif et al., 2002), as well as root dry weight in tomato and cucumber (Atiyeh et al., 2002); in ryegrass, humic substances stimulated root development and enhanced nitrogen, K⁺, Cu²⁺ and Mn²⁺ content (Bidegain *et al.*, 2000); and increased root fresh and dry weight (Dursun et al., 1999). According to Adani et al. (1998) commercial humic acid affected tomato root fresh and dry weights of tomato as well as iron content, depending on the source of the humic acid. The two concentrations (20 and 50 mg/L) of humic acid, resourced from fertiliser, caused iron to increase to 113%, and 123% whereas humic substance derived from leonardite increased iron content to 135% and 161% in tomato roots. David et al. (1994) reported that more K⁺

82

and Ca²⁺ accumulation occurred in tomato roots grown under greenhouse conditions.

This investigation was undertaken to examine the effects of humic acid on the absorption of Na⁺, K⁺, Ca²⁺, Cu²⁺, Fe³⁺, Mn²⁺ and Zn²⁺ by roots of broad bean seedlings grown in the pots experiment. The hypothesis was that the nutrients absorbed from the soil in the presence of humic acid, which can regulate soil pH, should enhance the uptake of beneficial elements in the rhizosphere of broad bean.

Materials and methods

Design of experiment and germination of broad bean seeds

The experiments were conducted with broad bean cultivar 'Eresen 87' in growth room conditions of the Department of Botany, Marmara University, during the period from November 2007 to 2009. The seeds were obtained from the Aegean Agricultural Research Institute, Izmir. Humic acid as the commercial product "Black Gold", sourced from leonardite was kindly provided by HEKTAŞ LTD., İstanbul.

The cultivar seeds after imbibition in distilled water, were germinated in separate petri dishes, prepared by placing disks of filter paper in the base of each, arranged for randomised treatment as control HO (Hoagland) and experimental (HA). The HO and HA (humic acid) treatments were applied to the seeds as full strength Hoagland solution (Hoagland-Arnon, 1950) and humic acid (10 ml/l) added to Hoagland solutions respectively. The solutions used in the experiment are as formulated in Tab. 1 and 2. After germination the seeds were transferred to single pots (10 cm in diameter) containing 280g sterilised (Gardol) compost media after pH was adjusted to 4.5 by adding H_2SO_4 and mixed throughly.

The pots were set up in a completely randomized block (Mead and Curnow, 1983) at 23 ± 2 °C (Eriş and Şeniz, 1997), $55\pm5\%$ moisture and exposed to 4000-4200 lux light intensity for 14/10 h day and night periods respectively. For a period of two months the control and experimental sets of replicate plants, were given a three day intervals, with 30 ml Hoagland (HO) or of Hoagland + 10 ml/l humic acid (HA) solutions respectively.

Nutrient analyses

For the determination of element composition of the roots, at the harvesting time, the roots of HO and HA treated plants were excised and their fresh and dry weights determined by the following methods (Roberts *et al.*, 1993; Beadle, 1993, Mackey and Neal, 1993).

The nutrient analyses samples were perepared by wet ashing method described by Kaçar, (1972). The dried samples were crushed using mortar and pestle. Each powdered sample was transferred to an erlenmeyer flask, to which was added 6 ml nitric acid + perchloric acid solutions.

The samples were kept for 30 minutes at 40 oC in water bath for digestion and the solution removed by heating at 150-180 °C until reduced to 1 ml extract. This residue was dissolved with distilled water and made up to 100 ml in standard flasks. The samples for determination of Na⁺, K⁺, Ca²⁺ and Cu²⁺, Fe³⁺, Mn²⁺and Zn²⁺ were analysed using flame photometers (FP) (Jenway) and flame atomic absorption spectrophotometers (FAAS) Varian Liberty Series II atomic emission spectrophotometers (ICP-AES) with air-C₂H, respectively.

Statistical analyses

The data obtained from the experiments with 6 replicates set up in a randomised arrangement, were subjected to NCSS (2004) analysis for two-samples for T test range test at 5% level to determine significance of differences between means. Means are indicated with standard error (\pm s.e.).

Results and discussion

Tab. 1. The ingredients of humic acid solutions

| Ingredients | Volume (%w/w) |
|--------------------------------|---------------|
| Total organic substances | 9.5 |
| Total humic acid + Fulvic acid | 18.4 |
| Water soluble K ₂ O | 4.0 |
| рН | 10-12 |

Tab. 2. Experimental groups and solutions

| Groups | Ingredients | |
|--------------------|--|--|
| HO (Control) | Full strength of Hoagland: (Hoagland and Arnon, 1950) 5 ml Ca(NO ₃) ₂ ,4H ₂ O, 5 ml KNO ₃ , 2 ml MgSO ₄ ,7H ₂ O, 1 ml KH ₂ PO ₄ , 2 ml FeEDTA for micro nutrients; 1 ml from the stock of MnSO ₄ .H ₂ O, Zn(NO ₃) ₂ ,6H ₂ O, Cu(NO ₃) ₂ ,3H ₂ O, H ₃ BO ₃ , K ₂ MoO ₄ . | |
| HA (Humic acid) | ic 10 ml humic acid solution was added to Hoagland and made up 1 liter. | |

Humic acid effect on root growth and development

The statistically evaluated results for root parameters of broad bean in both Hoagland (HO) and Hoagland + Humic acid (HA) treatments were presented in Tab. 3.

Among plant samples, significant differences regarding effect of humic acid concentration and origin are mostly associated with crop root growth and development. Lulakis and Petras (1995) stated that water uptake increases nutrient absorbance by the roots in the presence of humic acid, which enhances the development of lateral roots.

In fact, different concentrations of humic acids originating from fertilisers and leonardite have variously increased root fresh weights in tomato (David *et al.*, 1994). These results are supported by our observations of the significant increasing of 30.1% (p=0.000187 < α =0.05) in fresh root

Tab. 3. The effect of humic acid on broad bean (*Vicia faba* L.) roots

| Parameters | НО | HA |
|-----------------------|-----------------|-----------------|
| Root fresh weight (g) | 3.06 ± 0.13 | $3.98\pm0.13^*$ |
| Root dry weight (g) | 0.30 ± 0.02 | $0.47\pm0.02^*$ |

Means of 6 replicates, ± : standard error, HO: Hoagland treatment (control), HA: Humic acid treatment

*: Significantly different from control (HO).



Fig. 1. *Vicia faba* L. seeds at the end of germination stage treated with HO: Hoagland and HA: Humic acid




Fig. 2. *Vicia faba* L. seeds at harvesting stage treated with HO: Hoagland and HA: Humic acid

weight of broad bean. Similar results were reported for maize in which RFW increased by 48.8% (Eyheraguibel *et al.*, 2008); and by significant increases in egg plants and tomato (Dursun *et al.*, 1999); as well as stimulated root development in ryegrass plants (Bidegain *et al.*, 2000).

Some reports stated that increasing of root density resembles the hormonal activity of plant auxine which also cause increasing root formation and weight (O'Donnell, 1973; Muscolo *et al.*, 1999; Canellas *et al.*, 2002). According to Zandonadi *et al.*, (2007), in maize, IAA and humic acid can enhance the lateral root development by activating cell membrane and the H⁺ pump in the tonoplast of plant cells.

In terms of RDW humic acid in broad bean showed a significant increase of 56.6% compared to control treatment in broad bean roots. The results were supported by studies on roots of maize (Erdal *et al.*, 2000; Sharif *et al.*, 2002; Eyheraguibel *et al.*, 2008), in marigold, pepper, tomato and strawberries (Arancon *et al.*, 2003), egg plant and tomato (Dursun *et al.*, 1999), tomato (David *et al.*,

1994; Adani *et al.*, 1998), tomato and cucumber (Atiyeh *et al.*, (2002), and in wheat (Malik and Azam, 1985). Some reports explain these positive effects in terms of ability of humic acid to hold the nutrients in rhizosphere. Humic acids enhance the absorbance capacity of nutrients of the roots by having carboxyllic and phenolic groups and increasing H⁺-ATPase activity in the root cells (Canellas *et al.*, 2002)

Effect of humic acids on nutrient contents of the roots

The concentration of different nutrients, namely, potassium, copper, sodium, calcium, iron, zinc and manganese, were determined in broad bean plants grown under in both Hoagland (HO) and Hoagland+Humic acid (HA) solutions. The results obtained at the harvesting stage of growth were evaluated as gram in dry weight. The nutrient concentrations among the HO and HA treatments are presented in Fig. 3.

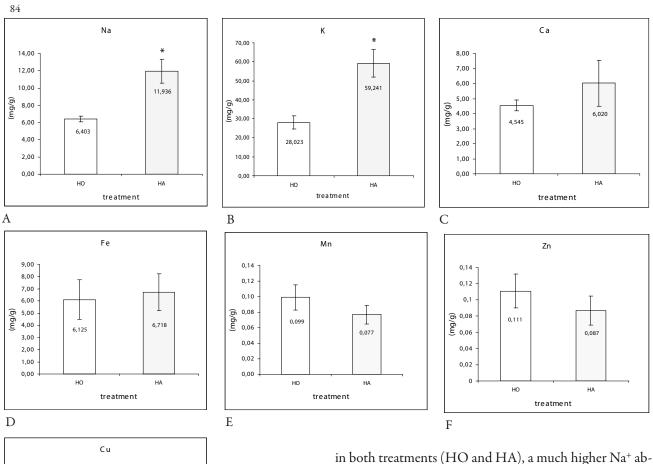
Potassium/Sodium

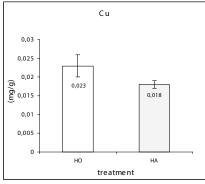
K⁺ is an major cationic nutrient which is essential to all plant life mostly in terrestrial plants. It also activates crucial enzymatic reactions and contributes to the osmotic pressure of the vacuole, which helps to maintain structural rigidity.

Potassium content was clearly higher than that of Na⁺ found in roots (Fig. 3. B). The highest concentrations of K⁺ accumulated in roots in the presence of humic acid. The increase of K⁺ in HA differed significantly (111.4%; p=0.002 < α =0.05) from control seedlings. The findings supported the study on tomato root by David *et al.*, (1994). According to Samson and Visser (1989) the reason for the increase of K⁺ is humic acid, which stimulates the permeability of cell membranes. We suggest that compared to HO treatment of broad bean root, the significant increase of K⁺ content was related to K⁺ ingredients being released freely and easily absorbed by plants roots.

As a factor contributing to salinity, sodium has an important negative effect on salt sensitive plants such as broad bean. However, in our experiment the ratio of sodium was increased 1.86 times in plants treated with humic acid, where K⁺ increased 2.11 times compared to control values. The ratios of K+:Na+remained almost unchanged in the roots of broad bean that found as 4.30 and 4.96 in HO and HA values respectively. These results support suggestions that tolerance to sodium accumulation may be more related to the K⁺:Na⁺ ratio in the cell than to the absolute Na⁺ concentration (Benzyl and Reuveni, 1994; Qian et al., 2001) so, this gradual increase in Na⁺ may not have caused any injuries, but, more probably maintains, Na⁺ balance between cytoplasm and vacuole (Subbarao et al., 2001) and protects cytoplasmic membranes under saline soil (Hare et al., 1998; Rehman et al., 2002; Sakamoto and Murata, 2002).

Although sodium ions are not essential for the growth of most land plants which do not seem to have transport





G

Fig. 3 Flame and atomic absorption spectrophotometer determination of nutrient composition of *Vicia faba* L. roots. *: Significantly different from HO.

systems specifically for Na⁺ uptake, Na⁺ can still enter plant cells via several routes (Fig. 3. A). Current evidence suggests that Na⁺ enters root cells mainly through various cation channels. These channels could be voltage-dependent cation channels or voltage-independent cation channels (VIC). Among them, VIC channels are considered the major route for Na+ entry into plant cells (Amtmann and Sanders, 1999; Schachtman and Liu, 1999; Tyerman and Skerrett, 1999; White, 1999).

The Na⁺ content of under ground parts of broad bean plants was found as 86.4% which increased significantly (p=0.002 < α =0.05). Since the concentration of Na⁺ in the experiment derived mostly from the salt of Na₂MoO₄ in both treatments (HO and HA), a much higher Na⁺ absorption than that in the cytosol of root cells, Na⁺ movement into root cells is passive (Valdrigh *et al.*, 1996). The increase of Na⁺ may be related to humic acid causing greater root permeability by increasing lateral root development and total root bio-mass.

Calcium

Humic acid increased Ca^{2+} content 32% however this did not significantly differ from HO (Fig. 3. C).

The available research revealed that Ca^{2+} content increased in tomato (David *et al.*, 1994). The reason of Ca^{2+} content relatively lower than K^+ was considered to be directly related to antagonistic effects of Ca^{2+} on K^+ (Mathers, 2002), and Na⁺ (Türüdü,1988). According to Türüdü, (1988), Ca^{2+} absorption can be relatively preferred to K^+ . In the experiment its content was found to be 10 fold higher than that of Ca^{2+} and excessive K^+ content can inhibit the absorption of Mg²⁺ and Ca²⁺ from the roots.

Iron/Zinc

The Fe³⁺ content in HA did not show any significant differences compared to HO treatment of broad bean root (Fig. 3. D). Lee and Bartlett (1976) found that, in maize roots, Fe³⁺ concentration was decreased after applying HA. In tomato plants grown in greenhouse conditions, applying humic acid increased the Fe³⁺ content in its roots (David *et al.*, 1994). Our results support this increase

however, without any significant differences, related with the reduction from Fe^{3+} to Fe^{2+} and humic can chelate Fe^{3+} to change its form to be absorbed.

There appears to be no information relating to zinc accumulation in broad bean root, however Zn²⁺ absorption greatly varied in both plant species and growth media (Kabata-Pendias and Pendias, 2001). Despite it being stated that absorption is closely related with nutrient concentrations, particularly the presence of Ca²⁺ is of great importance. Contrary to this, in our experiment the Zn²⁺ content has decreased while Ca²⁺ increased in HA treated plants. The Zn²⁺ content decreased in HA treatment by 26% but did not show any significant differences from controls (Fig. 3. F). Some reports state that the antagonism between Fe³⁺- Zn²⁺, and Zn²⁺ interfered more with the absorption and translocation of Fe³⁺ rather than it did with Cu²⁺ and Mn²⁺. On the other hand, Zn²⁺ decreasing in broad bean root may be related with the Fe³⁺ causing the absorption of Zn^{2+} and its toxicity (Olsen, 1972).

Manganese

 Mn^{2+} is known to show remarkable variation in its effects among plant species, stage of growth, different organs as well as ecosystem differences. Mn^{2+} content always increases with the increase of soil acidity. The broad bean grown under pH 6.5 was not in suitable condition for its absorption in higher levels. Mn^{2+} content decreased as 26% in HA treatment compared to HO but did not differ significantly (Fig. 3. E). The result is also seems to be related to the antagonistic effect of Ca²⁺ and Mg²⁺ on Mn²⁺ uptake (Bozcuk, 2000). The other reason seems to be a toxic effect of Mn^{2+} on broad bean roots, since it shows toxicity in acidic soil and causes difficulties of Fe³⁺ uptake (Ergene, 1987).

Copper

Copper content in *Vicia faba* L. treated with HA decreased 27% but did differed significantly from controls (Fig. 3. G). Eyheraguibel *et al.*, (2008) found that the Cu²⁺ increased significantly in HA treated maize plant roots by 14% compared to control. According to Mackowiak *et al.*, (2001), in wheat plants grown with HEDTA, Cu²⁺ can not freely enter its root since HEDTA can make a stronger bond with Cu²⁺ compared to humic acid Cu²⁺ bonds. David *et al.*, (1994) stated that in tomato plants grown under low nutrient media, addition of humic acid causes increase of Cu²⁺ in its roots while Cu²⁺concentration increased in tomato stems, under high nutrient treatment.

Conclusions

The results revealed that the plants grown with HA were significantly affected in both fresh and dry weights and development of roots, compared to plants grown under only HO. HA-treated roots were clearly affected, both, during germination (Fig. 1) and harvesting time (Fig. 2) as well in bio-mass.

These results confirm the data from the findings of various plants grown in different of humic acid media (resourced from leonardite, peat, fertilisers etc.) as well as various treatments (hydroponics, pot or field trials) that allowed us to understand the effectiveness of humic acid progress of root growth in *Vicia faba* L. Both fresh and dry weights increased respectively by 30.1% and 56.6% and differed significantly. The major contribution to the development of the roots seem to be increasing of potassium and sodium concentrations. The latter is supposed to be active in membrane potential hence may allow other possible nutrients to be absorbed which are not tested in this experiment.

Finally, from all these results we can conclude that humic acid application on broad bean affected the nutrient composition of roots. Humic acid increased Na⁺ and K⁺ content significantly in broad bean to 86.4% and 111.4% respectively whereas Ca²⁺ content increased only by 32.5%, but this was not significantly different at the 0.005 level (Fig. 3). We concluded that humic acid may increase the membrane permeability of root cells and cause uptake and transport of Na⁺, K⁺, Ca²⁺, Fe³⁺ and Mn²⁺. Many investigator have proposed the effect of humic substances on cell membranes to be by increasing permeability to some ions and decreasing others. Certain nutrient uptake increase in this membrane support the findings of significant increases in plasma membrane H⁺ATPase activity found in maize root (Pinton and Cesco, 1999).

Since humic substances have very complex structures, further study is still necessary to determine the relationship between the single compounds of humic acid a well as their biological activity in nutrient uptake. Our findings can be summarized as follows:

1. Humic acids have increased root development and growth in broad bean.

2. Humic acid increased steadily the content of K^+ , Na^+ and Ca^{2+} in tissues but without the changes of the ratios of they have shown in HO treatment.

The nutrient analyses collected from broad bean roots needs more attention and further study with a better chemical identification and subsequent testing of pure compounds in relation to the chelating mechanisms, which may improve the uptake of unavailable nutrients present in soils.

Acknowledgement

We wish to thank Oya ALTUNGÖZ for evaluation flame photometer and atomic absorption spectrophotometer at the Izmir Technology Institute and research staff at A.T.A plant physiology laboratory at Marmara University, Faculty of Arts and Sciences. We wish also special thanks to Dr. Dorothy LÖSEL for her encouragement and English corrections of the text. 86

References

- Adani, F., Genevini, P., P. Zaccheo, and G. Zocchi (1998). The effect of commercial humic acid on tomato plant growth and mineral nutrition, Journal of Plant Nutrition. 21: 561-575.
- Amtmann, A. and D. Sanders (1999). Mechanisms of Na⁺ uptake by plant cells. Advances in Botanical Research. 29: 76-112.
- Anon., (2005). Statistical data bases of Fao. Available from http://faostat.fao.org/default.aspx?alias=faostatclassic
- Arancon, N.Q., S. Lee, C.A. Edwards, and R. Atiyeh (2003). Effects of humic acids derived from cattle, food and paperwaste wermicompost on growth of greenhouse plants, Pedobiologia. 47: 741-744.
- Atiyeh, R.M., S. Lee, C.A. Edwards, N.Q. Arancon and J.D. Metzger (2002). The influence of humic acids derived from earthworm-processed organic wastes on plant growth, Bioresource Technology. 84: 7-14.
- Beadle, C.L. (1993). Growth analysis. Photosynthesis and production in a changing environment: a field and laboratory manual. (ed. by D.O. Hall, J.M.O. Scurlock, H.R. Boolhar-Nordenkampf, R.C. Leegood and S.P. Long). pp. 22-46. Chapman & Hall, London.
- Benzyl, M.L. and M. Reuveni (1994). Cellular mechanisms of salt tolerance in plant cells. Hort. Rev. 16: 33-69.
- Bidegain, R.A., M. Kaemmerer, M. Guiresse, M. Hafidi, F. Rey, P. Morard and J.C. Revel (2000). Effects of humic substances from composted or chemically decomposed poplar sawdust on mineral nutrition of ryegrass, Journal of Agricultural Science. 134: 259-267.
- Bozcuk, S. (2000). Bitki fizyolojisi, Hacettepe Üniversitesi, Fen Edebiyat Fakültesi, Ankara, Türkiye 3. Baskı, Ankara.
- Canellas, L.P., F.L. Olivares, A.L. Facanha-Okorokova, and A.R. Facanha (2002). Humic acids isolated from earthworm compost enhance root elongation, lateral root emergence, and plasma membrane H⁺-ATPase activity in maize roorts, Plant Physiology. 30: 1951–1957.
- David, P.P., P.V. Nelson, and D.C. Sanders (1994). A humic acid improves growth of tomato seedling in solution culture, Journal of Plant Nutrition, 17: 173-184.
- Dursun, A., İ. Güvenç, and M. Turan (1999). Macro and micro nutrient contents of tomato and eggplant seedlings and their effects on seedling growthin relation to humic acid application, Improved Crop Quality by Nutrient Management, Anaç, D.; Martin-Prevel, P.Editors.; Kluwer Academic Publishers, Dordrecht, Boston, London.
- Erdal, İ., M.A. Bozkurt, K.M. Çimrin, S. Karaca, and M. Sağlam (2000). Kireçli bir toprakta yetiştirilen mısır bitkisi gelişimi ve fosfor alımı üzerine hümik asit ve fosfor uygulamasının etkisi, Turk J Agric For. 24: 663-668.
- Ergene, A.. (1987). Toprak Biliminin Esasları, Genişletilmiş 4. Baskı, Ankara Üniversitesi Basım Evi, Ziraat Fakültesi

Yayınları, No: 289, Ders Kitapları Serisi No: 47.

- Eriş, A.; V. Şeniz (1997). Bahçe Bitkileri, Uludağ Üniversitesi Ziraat Fakültesi Ders Notları No: 28, III. Baskı, Bursa.
- Eyheraguibel, B., J. Silvestre, and P. Morard (2008). Effects of humic substances derived from organic waste enhancement on the growth and mineral nutrition of maize, Bioresource Technology. 99: 4206-4212.
- Ghabbour, E.A. and G. Davies (2001). Humic substances: Structures, models and functions, Royal Society of Chemistry, England.
- Hare, P.D., W.A. Cress, and J.V. Staden (1998). Dissecting the roles of osmolytes accumulation during stress. Plant Cell Environ. 21: 535-553.
- Hoagland, D.R. and D.I. Arnon (1950). The water-culture method for growing plants without soil. Univ. of California Agric. Exp. Stn. Circ. 347. Univ. of California, Berkeley, CA
- Kabata-Pendias, A. and H. Pendias (2001). Trace elements in soils and plants (3rd ed.). Boca Raton, FL: CRC Press.
- Kaçar, B. (1972). Bitki ve Toprağın Kimyasal Analizleri: III. Bitki Analizleri, Ankara Üniversitesi, Bizim Büro Basımevi, Ankara.
- Kolsarıcı, Ö., M.D. Kaya, S. Day, A. İpek, S. Uranbey (2005). Farklı hümik asit dozlarının ayçiçeğinin (Helianthus annuus L.) çıkış ve fide gelişimi üzerine etkileri, Akdeniz Üniversitesi Ziraat Fakültesi Dergisi. 18: 151-155.
- Kulikova, N.A., E.V. Stepanova, and O.V. Koroleva (2005). Mitigating activity of humic substances direct influence on biota, Use of humic substances to remediate polluted environments: From theory to practice, Perminova, I.V.; Hatfield, K. and Hertkorn, N.; Springer, Netherlands, pp. 285-310.
- Larcher, W. (2003). Physiological Plant Ecology: Ecophysiology and stres physiology of functional groups, 4th. Edition, Springer, New York.
- Lee, Y.S., R.J. Bartlett (1976). Stimulation of plant growth by humic substances, Soil Science Society of America Journal. 40: 876-879.
- Linchan D. J. (1978). Humic acid and nutrient uptake by plants. Plant and Soil. 50: 663-670.
- Lulakis, M.D., S.I. Petsas (1995). Effects of humic substances from vine-canes mature compost on tomato seedling growth, Bioresource Technology. 54: 179-182.
- Mackey J.M.L. and A.M. Neal (1993). Harvesting, recording weight, area and length. In: Hendry GAF, Grime JP, eds. Methods in comparative plant ecology - a manual of laboratory methods. London: Chapman & Hall.
- Mackowiak, C.L., P.R. Grossl, and B.G. Bugbee (2001). Beneficial effects of humic acid on micronutrient availability to wheat, Soil Science Society of America Journal. 65: 1744-1750.
- Malik, K.A. and F. Azam (1985). Effects of humic acids on wheat seedling growth, Environmental and Experimental

Botany. 25: 245-252.

- Mathers, H. (2002). Fertilizer practices: What's most important (Amounts, relative proportions and timing), Submitted to: NMPRO, pp. 1-9.
- Mead, R. and R. N. Curnow (1983). Statistical methods in agriculturel and Experimental Biology Chapman and Hall, London.
- Muscolo, A., F. Bovalo, F. Gionfriddo and S. Nardi (1999). Earthworm humic matter produces auxin-like effects on Daucus carota cell growth and nitrate metabolism, Soil Biology and Biochemistry. 31: 1303-1311.
- O'Donnell, R.W. (1973). The Auxin-like effects of humic preparations from leonardite, Soil Science. 116: 106-112.
- Olsen, S. R., (1972). Micronutrient interactions, in Micronutrients in Agriculture, Mortvedt, J. J., Giordano, P. M., and Lindsay, W. L., Eds., Soil Science Society of America, Madison, WI, pp. 243-264.
- Pal, S. and M.B. Sengupta (1985). Nature and properties of humic acid prepared from different sources and its effects on nutrient availability. Plant and Soil. 88: 91-95.
- Pinton, R., S.Cesco, G. Iacolettig, S. Astolfi, and Z. Varanini (1999). Modulation of NO3- uptake by water-extractable humic substances: Involvement of root plasma membrane H⁺-ATPase. Plant and Soil. 215: 155-161.
- Qian, Y.L., S.J. Wilhelm, and K.B. Marcum (2001). Comparative response of two Kentucky bluegrass cultivars to salinity stress. Crop Sci. 41: 1895-1900.
- Rehman, M.S., H. Miyake, and Y. Takeoka (2002). Effect of exogenous glycinebetaine on growth and ultrastructure of salt stressed rice seedlings (Oryza sativa L.). Plant Prod. Sci. 5: 33-44.
- Roberts, M.J., S.P. Long, L.L. Tieszen and C.L. Beadle (1993). Measurement of plant biomass and net primary production of herbaceous vegetation. Photosynthesis and production in a changing environment: a field and laboratory manual.(ed. by D.O. Hall, J.M.O. Scurlock, H.R. Boolhar-Nordenkampf, R.C. Leegood and S.P. Long). pp. 1-21. Chapman & Hall, London.
- Sakamoto, A. and N. Murata (2002). The role of glycine betaine in the protection of plants from stress: Clues from transgenic plants. Plant, Cell Environ. 25: 163-171.
- Samson, G. and S.A. Visser (1989). Surface-active effects of humic acids on potato cell membrane properties. Soil Biology and Biochemistry. 21: 343-347.

- Schachtman, D. and W. Liu (1999). Molecular pieces to the puzzle of the interaction between potassium and sodium uptake in plants. Trends Plant Sci. 4: 281-287.
- Sharif, M., R.A. Khattak and M.S. Sarir (2002). Effect of different levels of lignitic coal derived humic acid on growth of maize plants, Soil Science and Plant Analysis. 33: 3567-3580.
- Stevenson, F.J. (1994). Humus Chemistry: Genesis, composition, reactions, 2nd edition, John Wiley and Sons, Inc, New York.
- Subbarao, G.V., R.M. Wheeler, L.H. Levine and G.W. Stutte (2001). Glycine betaine accumulation, ionic and water relations of red beet at contrasting levels of sodium supply. J. Plant Physiol. 158: 767-776.
- Tipping, E. (2002). Cation binding by humic substances, Cambridge University Press, Cambridge, U.K.
- Türüdü, Ö.A. (1988). Bitki Beslenmesi ve Gübreleme Tekniği, Karadeniz Teknik Üniversitesi Basım Evi, Genel Yayın No: 121.
- Tyerman S.D. and I.M. Skerrett (1999). Root ion channels and salinity. Scientiae Horticulturae. 78: 175-235.
- Valdrighi, M.M., A. Pera, M. Agnolucci, S. Frassinetti, D. Lunardi, and G Valini (1996). Effects of compostderived humic acids on vegetable biomass production and microbial growth within a plant (Chichorium intybus)-soil system: A comparative study, Agriculture, Ecosystems and Environment. 58: 133-144.
- White, P.J. (1999). The molecular mechanism of sodium influx to root cells. Trends in Plant Sciences. 4: 245-246.
- Yılmaz, C. (2007). Hümik ve fülvik asit, Hasad Bitkisel Üretim, Ocak, 260: 74.
- Zandonadi, D.B., L.P. Canellas and A.R. Facanha (2007). Indolacetic and humic acids induce lateral root development through a concerted plasmalemma and tonoplast H⁺ pumps activation, Planta. 225: 1583-1595.